

Anti-CD79A antibody (33-145) (STJ29796)

GENERAL INFORMATION

Product Type Primary antibodies

Short Description Rabbit polyclonal antibody anti-CD79A (33-145) is suitable for use in Western Blot, Immunohistochemistry and

Immunofluorescence.

Applications WB, IHC, IF Host/Source Rabbit

Reactivity Human, Mouse, Rat

PRODUCT PROPERTIES

Clonality Polyclonal

Clone ID Concentration

Conjugation Unconjugated Purification Affinity purification Dilution Range WB 1:500-1:1000

IHC 1:50-1:200 IF 1:50-1:100

Formulation PBS containing 0.02% Sodium Azide, 50% Glycerol, pH7.3.

Isotype IgG

Storage Instruction Store in a freezer at-20°C and avoid freeze-thaw cycles.


TARGET INFORMATION


Gene ID 973 Gene Symbol CD79A

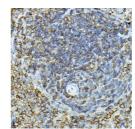
Uniprot ID CD79A_HUMAN

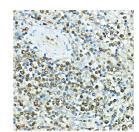
Immunogen Recombinant fusion protein containing a sequence corresponding to amino acids 33-145 of human CD79a (NP_001774.1).

Immunogen Region 33-145 Specificity Immunogen Sequence









spleen using CD79a rabbit polyclonal (STJ29796) at dilution of 1:100 (40x lens).