

Anti-ITGA5 antibody (750-1000) (STJ27965)

GENERAL INFORMATION

Product Type Primary antibodies

Short Description Rabbit polyclonal antibody anti-ITGA5 (750-1000) is suitable for use in Western Blot and Immunofluorescence.

Applications WB, IF Host/Source Rabbit

Reactivity Human, Mouse, Rat

PRODUCT PROPERTIES

Clonality Polyclonal

Clone ID

Concentration Conjugation Unconjugated Purification Affinity purification Dilution Range WB 1:500-1:2000

IF 1:50-1:200

Formulation PBS containing 0.02% Sodium Azide, 50% Glycerol, pH7.3.

Isotype IgG

Storage Store in a freezer at-20°C and avoid freeze-thaw cycles.

Instruction

TARGET INFORMATION


Gene ID 3678

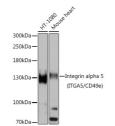
Gene Symbol ITGA5 Uniprot ID ITA5_HUMAN

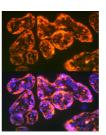
Immunogen Recombinant fusion protein containing a sequence corresponding to amino acids 750-1000 of human Integrin alpha 5

(ITGA5/CD49e) (NP_002196.4).

Immunogen 750-1000 Region Specificity Immunogen Sequence







Immunofluorescence analysis of Human placenta using Integrin alpha 5 (ITGA5/CD49e) antibody (STJ27965) at dilution of 1:100. Blue: DAPI for nuclear staining.