

Anti-HNRNPD antibody (1-306) (STJ27679)

GENERAL INFORMATION

Product Type Primary antibodies

Short Description Rabbit polyclonal antibody anti-HNRNPD (1-306) is suitable for use in Western Blot, Immunohistochemistry and

Immunofluorescence.

Applications WB, IHC, IF Host/Source Rabbit

Reactivity Human, Mouse, Rat

PRODUCT PROPERTIES

Clonality Polyclonal

Clone ID Concentration

Conjugation Unconjugated Purification Affinity purification Dilution Range WB 1:500-1:2000

IHC 1:50-1:200 IF 1:50-1:100

Formulation PBS containing 0.02% Sodium Azide, 50% Glycerol, pH7.3.

Isotype IgG

Storage Instruction Store in a freezer at-20°C and avoid freeze-thaw cycles.

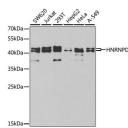
TARGET INFORMATION

Gene ID 3184 Gene Symbol HNRNPD

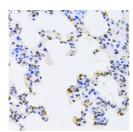
Uniprot ID HNRPD_HUMAN

Immunogen Recombinant fusion protein containing a sequence corresponding to amino acids 1-306 of human HNRNPD (NP_002129.2).

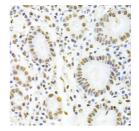
Immunogen Region 1-306 Specificity Immunogen Sequence

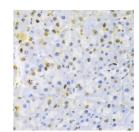


Western blot analysis of extracts of various cell using HNRNPD antibody (STJ27679) at 1:1000 dil



stochemistry of paraffin-embedded rat lung INPD Antibody (STJ27679) at dilution of 1:100





pancreas using HI dilution of 1:100 (40x