

Anti-GABARAP antibody (1-117) (STJ27583)

GENERAL INFORMATION

Product Type Primary antibodies

Short Description Rabbit polyclonal antibody anti-GABARAP (1-117) is suitable for use in Western Blot, Immunohistochemistry and

Immunofluorescence.

Applications WB, IHC, IF Host/Source Rabbit

Reactivity Human, Mouse, Rat

PRODUCT PROPERTIES

Clonality Polyclonal

Clone ID Concentration

Conjugation Unconjugated Purification Affinity purification Dilution Range WB 1:500-1:2000 IHC 1:50-1:200

IF 1:50-1:200

Formulation PBS containing 0.02% Sodium Azide, 50% Glycerol, pH7.3.

Isotype IgG

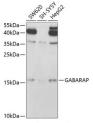
Storage Instruction Store in a freezer at-20°C and avoid freeze-thaw cycles.

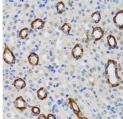
TARGET INFORMATION

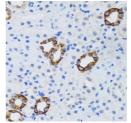
Gene ID 11337 Gene Symbol GABARAP Uniprot ID GBRAP_HUMAN

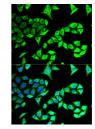
Immunogen Recombinant fusion protein containing a sequence corresponding to amino acids 1-117 of human GABARAP (NP_009209.1).

Immunogen Region 1-117 Specificity Immunogen Sequence









Immunofluorescence analysis of MCF-7 cells using GABARAP antibody (STJ27583). Blue: DAPI for nuclear staining.