

## Anti-VEGFA antibody (111-161) (STJ27525)

## **GENERAL INFORMATION**

Product Type Primary antibodies

Short Description Rabbit polyclonal antibody anti-VEGFA (111-161) is suitable for use in Western Blot, Immunohistochemistry, Immunofluorescence

and Immunoprecipitation.

Applications WB, IHC, IF, IP Host/Source Rabbit

Reactivity Human, Mouse, Rat

## **PRODUCT PROPERTIES**

Clonality Polyclonal

Clone ID Concentration

Conjugation Unconjugated Purification Affinity purification **Dilution Range** WB 1:500-1:2000

IHC 1:50-1:200 IF 1:50-1:200 IP 1:50-1:100

Formulation PBS containing 0.02% Sodium Azide, 50% Glycerol, pH7.3.

Isotype IgG

**Storage** Store in a freezer at-20°C and avoid freeze-thaw cycles.

Instruction


## **TARGET INFORMATION**


Gene ID 7422 Gene Symbol VEGFA

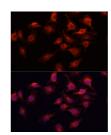
Uniprot ID VEGFA\_HUMAN

Immunogen A synthetic peptide corresponding to a sequence within amino acids 111-161 of human VEGF (NP\_001165094).

Immunogen 111-161 Region Specificity Immunogen Sequence







Immunofluorescence analysis of HUVEC cells using VEGF antibody (STJ27525) at dilution of 1:100 (40x lens). Blue: DAPI for nuclear staining.