

Anti-YWHAE antibody (1-255) (STJ26142)

GENERAL INFORMATION

Product Type Primary antibodies

Short Description Rabbit polyclonal antibody anti-YWHAE (1-255) is suitable for use in Western Blot and Immunofluorescence.

Applications WB, IF Host/Source Rabbit

Reactivity Human, Mouse, Rat

PRODUCT PROPERTIES

Clonality Polyclonal

Clone ID

Concentration

Conjugation Unconjugated Purification Affinity purification Dilution Range WB 1:500-1:2000

IF 1:50-1:200

Formulation PBS containing 0.02% Sodium Azide, 50% Glycerol, pH7.3.

Isotype IgG

Storage Instruction Store in a freezer at-20°C and avoid freeze-thaw cycles.

TARGET INFORMATION

Gene ID 7531 Gene Symbol YWHAE

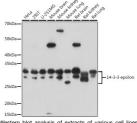
Uniprot ID 1433E_HUMAN

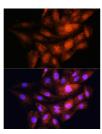
Immunogen Recombinant fusion protein containing a sequence corresponding to amino acids 1-255 of human 14-3-3 epsilon

(NP_006752.1).


Immunogen Region 1-255

Specificity Immunogen Sequence

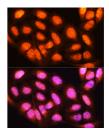




Immunofluorescence analysis of H9C2 cells using 14-3-3 epsilon antibody (STJ26142) at dilution of 1:100. Blue: DAPI for nuclear staining.



Immunofluorescence analysis of L929 cells using 14-3-3 epsilon antibody (STJ26142) at dilution of 1:100. Blue: DAPI for nuclear staining



Immunofluorescence analysis of U2OS cells using 14-3-3 epsilon antibody (STJ26142) at dilution of 1:100. Blue: DAPI for nuclear staining