

Anti-BIRC3 antibody (1-180) (STJ117997)

GENERAL INFORMATION

Product Type Primary antibodies

Short Description Rabbit polyclonal antibody anti-cIAP2 (1-180) is suitable for use in Western Blot, Immunohistochemistry and

Immunofluorescence.

Applications WB, IHC, IF Host/Source Rabbit

Reactivity Human, Mouse, Rat

PRODUCT PROPERTIES

Clonality Polyclonal

Clone ID Concentration

Conjugation Unconjugated Purification Affinity purification Dilution Range WB 1:200-1:2000 IHC 1:50-1:200

IF 1:50-1:200

Formulation PBS containing 0.02% Sodium Azide, 50% Glycerol, pH7.3.

Isotype IgG

Storage Instruction Store in a freezer at-20°C and avoid freeze-thaw cycles.


TARGET INFORMATION

Gene ID 330 Gene Symbol BIRC3

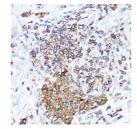
Uniprot ID BIRC3_HUMAN

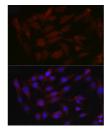
Immunogen Recombinant fusion protein containing a sequence corresponding to amino acids 1-180 of human cIAP2 (NP_001156.1).

Immunogen Region 1-180 Specificity Immunogen Sequence



analysis of extracts of various of antibody (STJ117997) at 1:500 tibody: HRP Goat Anti-rabbit InG





immunotluorescence analysis of C6 cells using cIAP2 rabbit polyclonal antibody (STJ117997) at dilution of 1:50 (40x lens). Blue: DAPI for nuclear staining

