

Anti-PXN antibody [ARC0368] (STJ11101637)

STJ11101637

GENERAL INFORMATION

Product Type Primary antibodies

Short Description Rabbit monoclonal antibody anti-Paxillin is suitable for use in Western Blot.

Applications WB Host/Source Rabbit

Reactivity Human, Mouse, Rat

PRODUCT PROPERTIES

Clonality Monoclonal Clone ID ARC0368

Concentration

Conjugation
Purification
Dilution Range
Unconjugated
Affinity purification
WB 1:500-1:2000

Formulation PBS containing 0.02% Sodium Azide, 0.05% BSA, 50% Glycerol, pH7.3.

Isotype IgG

Storage Instruction Store in a freezer at-20°C and avoid freeze-thaw cycles.


TARGET INFORMATION


Gene ID 5829
Gene Symbol PXN
Uniprot ID PAXI_HUMAN


Immunogen As Immunogen Region Specificity

Immunogen Sequence

Immunogen A synthesized peptide derived from human Paxillin







Western blot analysis of extracts of HeLa cells, using Paxillin antibody (STJ1110637) at 1:1000 dilution. Secondary antibody: HRP Goat Anti-rabbit IgG (H+L) at 1:10000 dilution. Lysates/proteins: 25ug per lane. Sicoking buffer: 3% norlat dry milk in TBST. Detection: