

Anti-HMBS antibody [ARC0685] (STJ11101395)

ST.I11101395

GENERAL INFORMATION

Product Type Primary antibodies

Short Description Rabbit monoclonal antibody anti-HMBS is suitable for use in Western Blot.

Applications WB Host/Source Rabbit

Reactivity Human, Mouse, Rat

PRODUCT PROPERTIES

Clone ID ARC0685

Concentration

Conjugation Unconjugated
Purification Affinity purification
Dilution Range WB 1:500-1:2000

Formulation PBS containing 0.02% Sodium Azide, 0.05% BSA, 50% Glycerol, pH7.3.

Isotype IgG

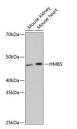
Storage Instruction Store in a freezer at-20°C and avoid freeze-thaw cycles.


TARGET INFORMATION


Gene ID 3145
Gene Symbol HMBS
Uniprot ID HEM3_HUMAN

Immunogen A synthesized peptide derived from human HMBS

Immunogen Region Specificity Immunogen Sequence







Western blot analysis of extracts of various cell lines, signig HMBS rabbit monoclonal antibody (STJ11101395) at 1:1000 dilution. Secondary antibody: HRP Goat Antiabbit 1gG (H+L) at 1:10000 dilution. Lysates/proteins: Soug per lane. Blocking buffer: 3% northat dry milk in IBST. Detection: ECL Enhanced Kit. Exposure time: