

## Anti-HCAR3 antibody (STJ11100354)

## **GENERAL INFORMATION**

Product Type Primary antibodies

Short Description Rabbit polyclonal antibody anti-HCAR3 is suitable for use in Western Blot and Immunohistochemistry.

Applications WB, IHC Host/Source Rabbit

Reactivity Human, Mouse, Rat

## **PRODUCT PROPERTIES**

Clonality Polyclonal

Clone ID

Concentration
Conjugation Unconjugated Purification Affinity purification Dilution Range WB 1:500-1:2000

IHC 1:50-1:200

Formulation PBS containing 0.02% Sodium Azide, 50% Glycerol, pH7.3.

Isotype IgG

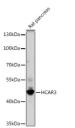
Storage Instruction Store in a freezer at-20°C and avoid freeze-thaw cycles.

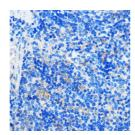
## **TARGET INFORMATION**

Gene ID 8843 Gene Symbol HCAR3

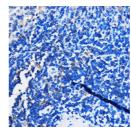
Uniprot ID HCAR3\_HUMAN Immunogen Recombinant protein of human HCAR3.

Immunogen Region Specificity Immunogen Sequence

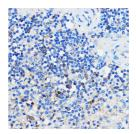




spleen using HCAR3 rabbit polyclonal (STJ11100354) at dilution of 1:100 (40x lens).



spleen using HCAR3 rabbit polyclonal (STJ11100354) at dilution of 1:100 (40x lens).



Immunohistochemistry of paramiri-embedde spleen using HCAR3 rabbit polyclonal (STJ11100354) at dilution of 1:100 (40x lens).