

## Anti-PDE1B antibody (190-536) (STJ24930) STJ24930

## **GENERAL INFORMATION**

Product Type	Primary antibodies
Short	
Description	
Applications	WB/IHC-P/ELISA
Host/Source	Rabbit
Reactivity	Human/Mouse/Rat

## **PRODUCT PROPERTIES**

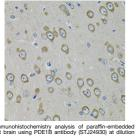
Clonality Polyclonal Clone ID Concentration Lot specific Conjugation Unconjugated Purification Affinity purification Dilution WB:1:500-1:2000 Range IHC-P:1:50-1:200 ELISA:Recommended starting concentration is 1 Mu g/mL. Please optimize the concentration based on your specific assay requirements. Formulation PBS with 0.02% Sodium Azide, 50% Glycerol, pH 7.3. Isotype IgG Storage Store at-20°C for up to 1 year from the date of receipt, and avoid repeat freeze-thaw cycles. Instruction


## **TARGET INFORMATION**

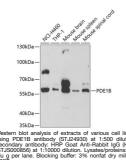
Gene ID 5153 Gene Symbol PDE1B Immunogen Immunogen 190-536 Region Sequence

Uniprot ID PDE1B\_HUMAN

Specificity Recombinant fusion protein containing a sequence corresponding to amino acids 190-536 of human PDE1B (NP\_000915.1). Immunogen RHNLISRFKIPTVFLMSFLD ALETGYGKYKNPYHNQIHAA DVTQTVHCFLLRTGMVHCLS EIELLAIIFAAAIHDYEHTG TTNSFHIQTKSECAIVYNDR SVLENHHISSVFRLMQDDEM NIFINLTKDEFVELRALVIE MVLATDMSCHFQQVKTMKTA LQQLERIDKPKALSLLLHAA DISHPTKQWLVHSRWTKALM EEFFRQGDKEAELGLPFSPL CDRTSTLVAQSQIGFIDFI







This product is suitable for in-vitro studies under the RESEARCH USE ONLY [RUO] licence. This product must not be used as for diagnostic or other medical purposes. St John's Laboratory Ltd, Knowledge Dock Business Centre, University Way, London, E16 2RD | Tel: 0208 223 3081