

Anti-Phospho-JAK3-Y980/981 antibody (STJ110868)

STJ110868

GENERAL INFORMATION

Product Type Primary antibodies

Short Description

Applications WB/ELISA Host/Source Rabbit

Reactivity Human/Mouse/Rat

PRODUCT PROPERTIES

Clonality Polyclonal

Clone ID

Concentration Lot specific
Conjugation Unconjugated
Purification Affinity purification
Dilution Range WB:1:500-1:2000

ELISA:Recommended starting concentration is 1 Mu g/mL. Please optimize the concentration based on your specific assay

requirements.

Formulation PBS with 0.09% Sodium Azide, 50% Glycerol, pH 7.3.

Isotype IgG

Storage Instruction Store at-20°C for up to 1 year from the date of receipt, and avoid repeat freeze-thaw cycles.

TARGET INFORMATION

Gene ID 3718

Gene Symbol JAK3

Uniprot ID JAK3_HUMAN

Immunogen KDYYVV


Immunogen Region


Immunogen


Specificity A synthetic phosphorylated peptide around Y980 & Y981 of human Jak3 (NP_000206.2).

nogen KDYYV\

Sequence







Western blot analysis of extracts of 293T cells, using Phospho-Jak3-Y980/981 antibody (STJ110868). Secondary antibody: HRP Goat Anti-Rabbit IgG (H+L) STJS000856) at 1:10000 dilution. Lysates/proteins: 25